MOODLE : Tutorial no 7a

How to enable students to review their assessed assignment

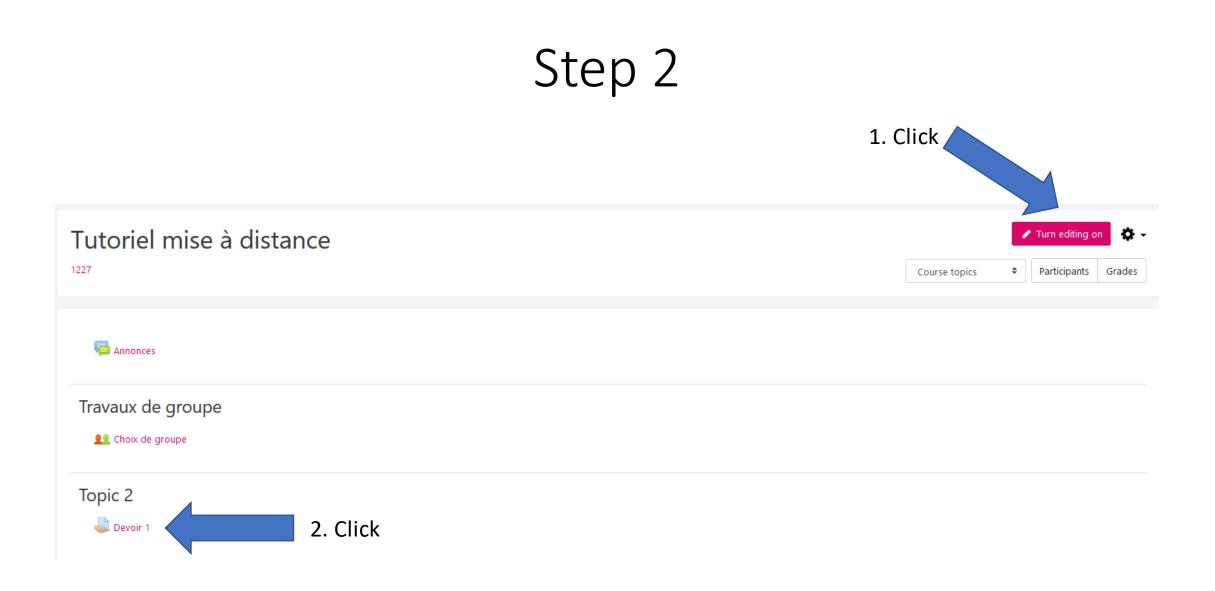
To Support Online and Blended Teaching & Learning at the University of Geneva



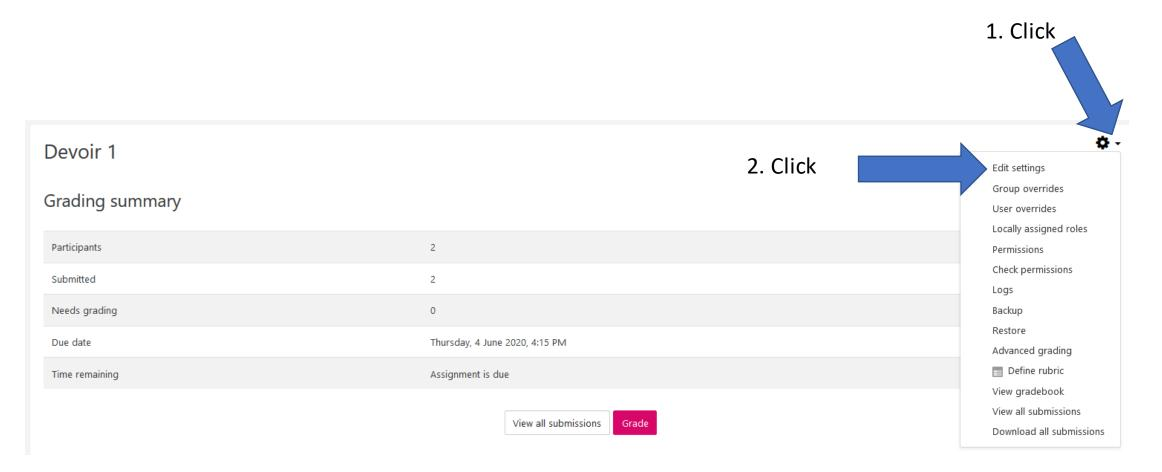


Etape 2 How to enable the students to consult the assessed assignment

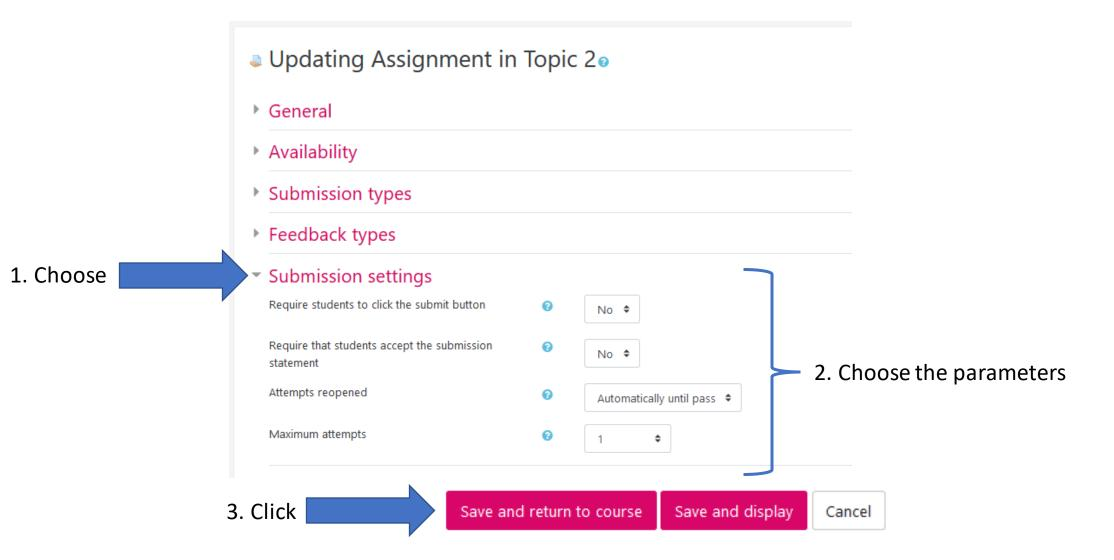
- This tutorial is a supplement to tutorial 7, please refer to it to create the "assignment" activity on Moodle, on the dedicated page: <u>Coronavirus/collaborators/remote teachings</u>
- The work remittance settings can be set up while you create your "assignment" activity or afterwards.
- The rest of this tutorial assumes that your "assignment" activity has been created and that you simply want to set up the handing over of the work.



Step 3



Step 4



You have set the settings for handing over the work to allow for consultation

Students receive an email informing them that their work is searchable

More tutorials are available on our dedicated page



Conception/rédaction: Joëlle Graf (SEA) Relecture/édition: Philippe Haeberli (SEA), Lucie Colpaert (SEA), Mallory Schaub Geley (SEA)

